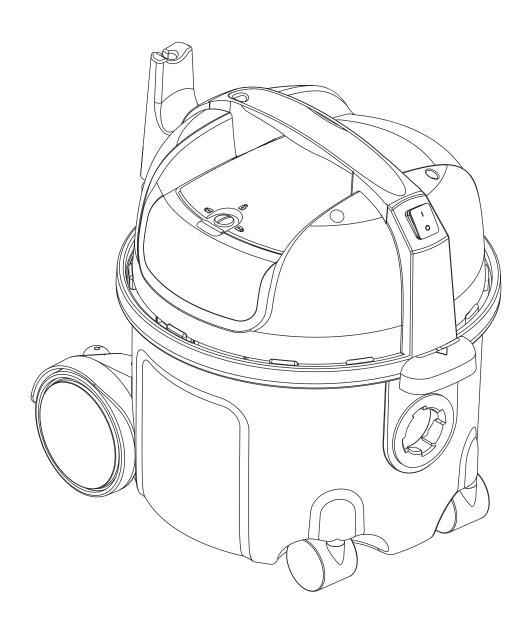
SALTIX 10

Instructions for use

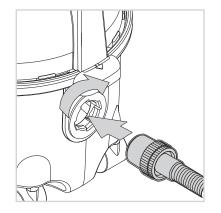




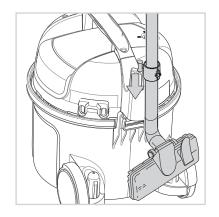




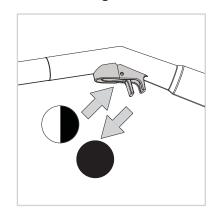
1 - Basic operations



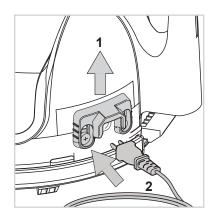
1.2



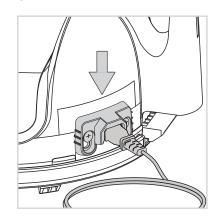
2 - Suction regulation



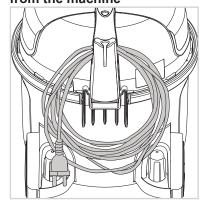
3 - Cordlock



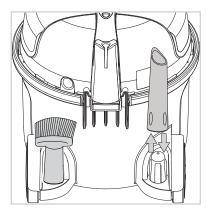
3.1



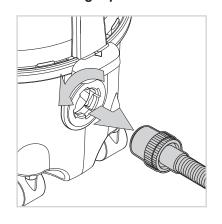
4 - Wind up the cord starting from the machine



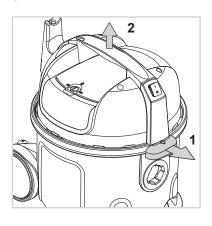
5 - Accessories parking



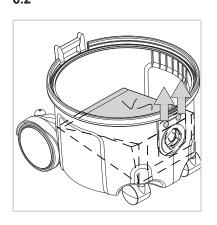
6 - Dust bag replacement



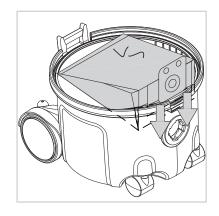
6.1



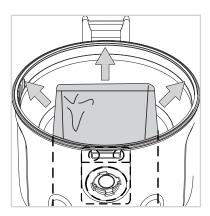
6.2



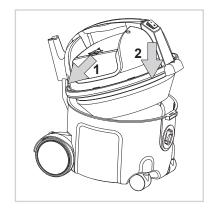
6.3



6.4



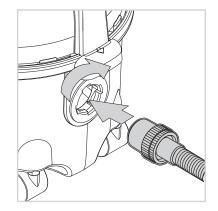
6.5



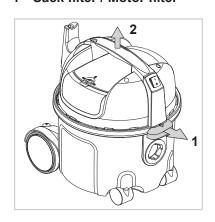
6.6



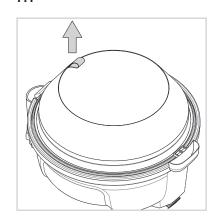
6.7



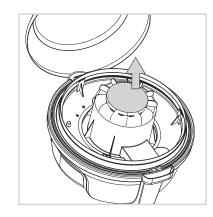
7 - Sack filter / Motor filter



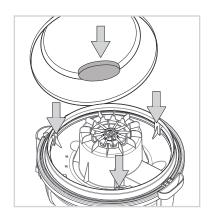
7.1



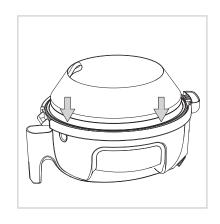
7.2



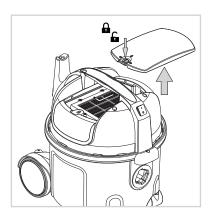
7.3



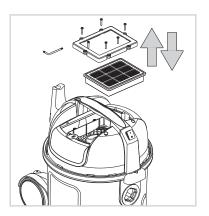
7.4



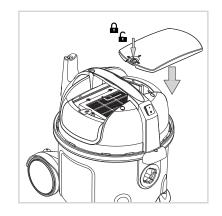
8.0 HEPA filter



8.1



8.2



Important safety instructions



1.1 Symbols used to mark instructions

DANGER



Danger that leads directly to serious or irreversible injuries, or even death.

WARNING



Danger that can lead to serious injuries or even death.

CAUTION



Danger that can lead to minor injuries and damage.



Before starting up your vacuum cleaner for the first time, this instruction manual must be read through carefully. Save the instructions for later use.

Instructions for use



Besides the operating instructions and the binding accident prevention regulations valid in the country of use, observe recognised regulations for safety and proper use.

Purpose and intended use

This machine is for commercial use, for example in hotels, schools, hospitals, factories, shops and offices other than normal residential housekeeping purposes. Accidents due to misuse can only be prevented by those using the machine.

READ AND FOLLOW ALL SAFETY INSTRUCTIONS.

This machine is suitable for picking up dry, non-flammable dust.

Any other use is considered as improper use. The manufacturer accepts no liability for any damage resulting from such use. The risk for such use is borne solely by the user. Proper use also includes proper operation, servicing and repairs as specified by the manufacturer.

Important warnings <u>/!</u> 1.4

WARNING

- To reduce the risk of fire, electric shock, or injury, please read and follow all safety instructions and caution markings before use. This vacuum cleaner is designed to be safe when used for cleaning functions as specified. Should damage occur to electrical or mechanical parts, the cleaner and / or accessory should be repaired by a competent service station or the manufacturer before use in order to avoid further damage to the machine or physical injury to the user.
- To reduce the risk of electric shock Do not use outdoor or on wet surfaces.
- This machine is for indoor use only.
- This machine shall only be stored indoors.
- Only use outlet socket for its intended use.
- Do not leave the machine when it is plugged in. Unplug



- from the socket when not in use and before maintenance.
- Do not use with damaged cord or plug. To unplug grasp the plug, not the cord. Do not handle plug or cleaner with wet hands. Turn off all controls before unplugging.
- Do not pull or carry by cord, use cord as a handle, close a door on cord, or pull cord around sharp edges or corners.
 Do not run cleaner over cord. Keep cord away from heated surfaces.
- Keep hair, loose clothing, fingers and all parts of the body away from openings and moving parts. Do not put any objects into openings or use with opening blocked. Keep openings free of dust, lint, hair, and anything else that could reduce the flow of air.
- · This machine is not suitable for picking up hazardous dust.
- Do not use to pick up flammable or combustible liquids such as gasoline, or use in areas where they may be present.
- Do not pick up anything that is burning or smoking, such as cigarettes, matches or hot ashes.
- This appliance is not intended for use by persons (including children) with reduced physical, sensory or mental capabilities, or lack of experience and knowledge.
- Children shall be supervised to make sure that they do not play with the appliance.
- Cleaning and user maintenance shall not be made by children without supervision.
- Use extra care when cleaning on stairs.
- · Do not use unless filters are fitted.
- If the cleaner is not working properly or has been dropped, damaged, left outdoors, or dropped into water, return it to a service center or dealer.
- If foam or liquid escapes from the machine, switch off immediately.
- Operators shall be adequately instructed on the use of these machines.
- · This machine is for dry use only.

1.5 Double-insulated appliances 🛆 🗌

CAUTION

- Use only as described in this manual and only with the manufacturer's recommended attachments.
- BEFORE YOU PLUG IN YOUR CLEANER, check the rating plate at the cleaner to see if the rated voltage agrees within 10% of the voltage available.
- This appliance is provided with double insulation. Use only identical replacement parts. See instructions for servicing double insulated appliances.

In a double-insulated appliance, two systems of insulation are provided instead of grounding. No grounding means is provided on a double-insulated appliance, nor should a mean for grounding be added to the appliance. Servicing a double-insulated appliance requires extreme care and knowledge of the system, and should be done only by qualified service personnel. Replacement parts for a double-insulated appliance must be identical to the parts they replace. A double insulated appliance is marked with the words "DOUBLE INSULATION" or "DOUBLE INSULATED." The symbol (square within a square) may also be used on the product.

The machine is equipped with a specially designed cord which if damaged, must be replaced by a cord of the same type. This is available at authorised service centres and dealers and must be installed by trained personnel.

1.6 Electrical connection

WARNING

- The vacuum cleaner must not be used if the electrical cable or plug show any sign of damage. Regularly inspect the cable and the plug for damage. If this becomes damaged, it should be repaired only by Nilfisk or an authorised Nilfisk Service Dealer, in order to avoid a hazard.
- Do not handle the electrical cable or plug with wet hands.
- Do not unplug by pulling on cable. To unplug, grasp the plug, not the cable. The plug must always be removed from the socket outlet before starting any service or repair work of the machine or the cable.

1.7 Hazardous materials



Vacuuming up hazardous materials can lead to serious or even fatal injuries.

The following materials must not be picked up by the vacuum cleaner:

Hazardous dust



- Hot materials (burning cigarettes, hot ash, etc.)
- Flammable, explosive, aggressive liquids (e.g. petrol, solvents, acids, alkalis, etc.)
- Flammable, explosive dust (e.g. magnesium or aluminum dust, etc.)

1.8 Maintenance

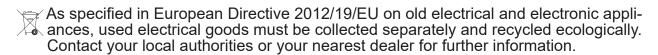
Always keep the cleaner in a dry place. The cleaner is designed for continuous heavy work. Depending on the number of running hours – the dust filters should be renewed. Keep the container clean with a dry cloth, and a small amount of spray polish.

For details of after sales service contact Nilfisk directly.

1.9 Warranty

Our general conditions of business are applicable with regard to the guarantee.

Unauthorised modifications to the appliance, the use of incorrect brushes in addition to using the appliance in a way other than for the intended purpose exempt the manufacturer from any liability for the resulting damage.



Specifications

		SALTIX 10 HEPA
Voltage	V	220-240
Mains frequency	Hz	50/60
Rated power	W	800
Suction power, with hose+tube	W	215
Air flow rate	I/min	1940
Vacuum	kPa	22
Sound pressure level L _{PA} (IEC 60335-2-69)	dB(A)	62
Sound power level L _{wa} (IEC 60335-2-69)	dB(A)	73
Vibration ISO 5349 a _h	m/s ²	<2,5
Power cord: Length	m	10
Insulation class		II
Type of protection		IP20
Dust bag net filling	I	8
Width	mm	340
Depth	mm	395
Height	mm	390
Weight, cleaner only	kg	5,5
Filter		HEPA H13

Specifications and details are subject to change without prior notice.

EC/EU Declaration of Conformity

We, Nilfisk A/S Kornmarksvej 1

DK-2605 Broendby, DENMARK

Hereby declare under our sole responsibility that the:

Product VAC - Commercial - Dry Description 220-240V, 50/60Hz, IP20

Type SALTIX 10

Are in compliance with the following standards:

EN 60335-1:2012+A11:2014

EN 60335-2-69:2012

EN 55014-1:2006+A1:2009+A2:2011

EN 55014-2:2015

EN 61000-3-2:2014

EN 61000-3-3:2013

EN 60312-1:2017

Following the provisions of:

2006/42/EC

2014/30/EU

2009/125/EC

666/2013/EC

Brøndby, 12-03-2018

Lars Gjødsbøl

Executive Vice President Global Products & Services



HEAD QUARTER

DENMARK

Nilfisk A/S Kornmarksvej 1 DK-2605 Broendby Tel.: (+45) 4323 8100 www.nilfisk.com

SALES COMPANIES

ARGENTINA

AKGENTINA Nilfisk Argentina Herrera 1855 Piso 4° B Ofic 405 Ciudad de Buenos Aires Tel.: (+54) 11 6091 1576 www.nilfisk.com.ar

AUSTRALIA

Nilfisk Pty Ltd Unit 1/13 Bessemer Street Blacktown NSW 2148 Tel.: (+61) 2 98348100 www.nilfisk.com.au

AUSTRIA

Nilfisk GmbH Metzgerstrasse 68 5101 Bergheim bei Salzburg Tel.: (+43) 662 456 400 90 www.nilfisk.at

BELGIUM

Nilfisk n.v-s.a. Riverside Business Park Boulevard Internationalelaan 55 Bâtiment C3/C4 Gebouw Bruxelles 1070 Tel.: (+32) 24 67 60 50 www.nilfisk.be

BRAZIL

Nilfisk do Brasil Nillisk do Brasil Av. Eng. Luis Carlos Berrini, 550 40 Andar, Sala 03 SP - 04571-000 Sao Paulo Tel.: (+11) 3959-0300 / 3945-4744 www.nilfisk.com.br

CANADA

Nilfisk Canada Company 240 Superior Boulevard Mississauga, Ontario L5T 2L2 Tel.: (+1) 800-668-8400 www.nilfisk.ca

CHII F

CHILE
Nilfisk S.A. (Comercial KCS Ltda)
Salar de Llamara 822
8320000 Santiago
Tel.: (+56) 2684 5000 www nilfisk cl

CHINA

Nilfisk 4189 Yindu Road Xinzhuang Industrial Park 201108 Shanghai Tel.: (+86) 21 3323 2000 www.nilfisk.cn

CZECH REPUBLIC

Nilfisk s.r.o. VGP Park Horní Počernice Do Čertous 1/2658 193 00 Praha 9 Tel.: (+420) 244 090 912 www.nilfisk.cz

DENMARK

Nilfisk Danmark A/S Industrivej 1 Hadsund, DK-9560 Tel.: 72 18 21 20 www.nilfisk.dk

FINLAND

Nilfisk Oy Ab Koskelontie 23 E 02920 Espoo Tel.: (+358) 207 890 600 www.nilfisk.fi

FRANCE

Nilfisk SAS 26 Avenue de la Baltique Villebon sur Yvette 91978 Courtabouef Cedex Tel.: (+33) 169 59 87 00 www nilfisk fr

GERMANY

Nilfisk GmbH Guido-Oberdorfer-Straße 2-10 89287 Bellenberg Tel.: (+49) (0)7306/72-444 www.nilfisk.de

GREECE

Nilfisk A F Αναπαύσεως 29 Κορωπί Τ.Κ. 194 00 Tel.: (30) 210 9119 600 www.nilfisk.gr

HOLLAND

Nilfisk B V Versterkerstraat 5 1322 AN Almere Tel.: (+31) 036 5460760 www.nilfisk.nl

HONG KONG

Nilfisk Ltd. 2001 HK Worsted Mills Industrial Building 31-39, Wo Tong Tsui St. Kwai Chung, N.T. Tel.: (+852) 2427 5951 www.nilfisk.com

HUNGARY

Nilfisk Kft. II. Rákóczi Ferenc út 10 Tel.: (+36) 24 475 550 www.nilfisk.hu

Nilfisk India Limited Pramukh Plaza, 'B' Wing, 4th floor, Unit No. 403 Cardinal Gracious Road, Chakala Andheri (East) Mumbai 400 099 Tel.: (+91) 22 6118 8188 www.nilfisk.in

IRELAND

Nilfisk 1 Stokes Place St. Stephen's Green Dublin 2 Tel.: (+35) 3 12 94 38 38 www.nilfisk.ie

Nilfisk SpA Strada Comunale della Braglia, 18 26862 Guardamiglio (LO) Tel.: (+39) (0) 377 414021 www.nilfisk.it

JAPAN Nilfisk Inc.

T-6-6 Kita-shinyokohama, Kouhoku-ku Yokohama, 223-0059 Tel.: (+81) 45548 2571 www.nilfisk.com

MALAYSIA

Nilfisk Sdn Bhd Sd 33, Jalan KIP 10 Taman Perindustrian KIP Sri Damansara 52200 Kuala Lumpur Tel.: (60) 3603 627 43 120 www.nilfisk.com

Nilfisk de Mexico, S. de R.L. de C.V. Pirineos #515 Int. 60-70 Microparque Industrial WSantiago 76120 Queretaro Tel.: (+52) (442) 427 77 00 www.nilfisk.com

NEW ZEALAND

Nilfisk Limited Suite F, Building E 42 Tawa Drive 0632 Albany Auckland Tel.: (+64) 9 414 1996 Website: www.nilfisk.com

NORWAY

Nilfisk AS Bjørnerudveien 24 1266 Oslo Tel.: (+47) 22 75 17 80 www.nilfisk.no

PERU Nilfisk S.A.C. Calle Boulevard 162, Of. 703, Lima 33-Perú Tel.: (511) 435-6840 www.nilfisk.com

POLAND

Nilfisk Sp. Z.O.O. Millenium Logistic Park ul. 3 Maja 8, Bud. B4 05-800 Pruszków Tel.: (+48) 22 738 3750 www.nilfisk.pl

PORTUGAL

Nilfisk Lda. Sintra Business Park Zona Industrial Da Abrunheira Edificio 1, 1° A P2710-089 Sintra Tel.: (+351) 21 911 2670 www.nilfisk.pt

RUSSIA

Nilfisk LLC Vyatskaya str. 27, bld. 7/1st 127015 Moscow Tel.: (+7) 495 783 9602 www.nilfisk.ru

SINGAPORE

Den-Sin 22 Tuas Avenue 2 639453 Singapore Tel.: (+65) 6268 1006 www.densin.com

SLOVAKIA

Nilfisk s.r.o. Bancíkovej 1/A SK-821 03 Bratislava Tel.: (+421) 910 222 928 www.nilfisk.sk

SOUTH AFRICA

Nilfisk (Pty) Ltd Kimbult Office Park 9 Zeiss Road Laser Park Honeydew Johannesburg Tel: +27118014600 www.nilfisk.co.za

SOUTH KOREA

Nilfisk Korea 3F Duksoo B/D, 317-15 Sungsoo-Dong 2Ga Sungdong-Gu, Seoul Tel.: (+82) 2497 8636 www.nilfisk.co.kr

SPAIN

Nilfisk S.A Torre d'Ara, Passeig del Rengle, 5 Plta. 10ª 08302 Mataró Tel.: (34) 93 741 2400 www.nilfisk.es

SWEDEN

Nilfisk AB Taljegårdsgatan 4 431 53 Mölndal Tel.: (+46) 31 706 73 00 www.nilfisk.se

SWITZERLAND

Nilfisk AG Ringstrasse 19 Kircheberg/Industri Stelz Tel.: (+41) 71 92 38 444 www.nilfisk.ch

TAIWAN

Nilfisk Ltd Taiwan Branch (H.K)
No. 5, Wan Fang Road Taipei Tel.: (+88) 6227 00 22 68 www.nilfisk.tw

THAILAND

Nilfisk Co. Ltd. Nillisk Co. Ltd. 89 Soi Chokechai-Ruammitr Viphavadee-Rangsit Road Ladyao, Jatuchak, Bangkok 10900 Tel.: (+66) 2275 5630 www.nilfisk.co.th

TURKEY

Nilfisk A.S Serifali Mh. Bayraktar Bulv. Sehit Sk. No:7 Ümraniye, 34775 Istanbul Tel.: +90 216 466 94 94 www.nilfisk.com.tr

UNITED ARAB EMIRATES Nilfisk Middle East Branch

SAIF-Zone P.O. Box 122298 Sharjah Tel.: (+971) (0) 655-78813 www.nilfisk.com

UNITED KINGDOM

Nilfisk Ltd. Nilfisk House, Bowerbank Way Gilwilly Industrial Estate, Penrith Cumbria CA11 9BQ Tel: (+44) (0) 1768 868995 www.nilfisk.co.uk

UNITED STATES

Nilfisk, Inc. 9435 Winnetka Ave N, Brooklyn Park MN- 55445 www.nilfisk.com

VIETNAM

Nilfisk Vietnam No. 51 Doc Ngu Str. P. Vinh Phúc, Q.Ba Dinh Hanoi Tel.: (+84) 761 5642 www.nilfisk.com

